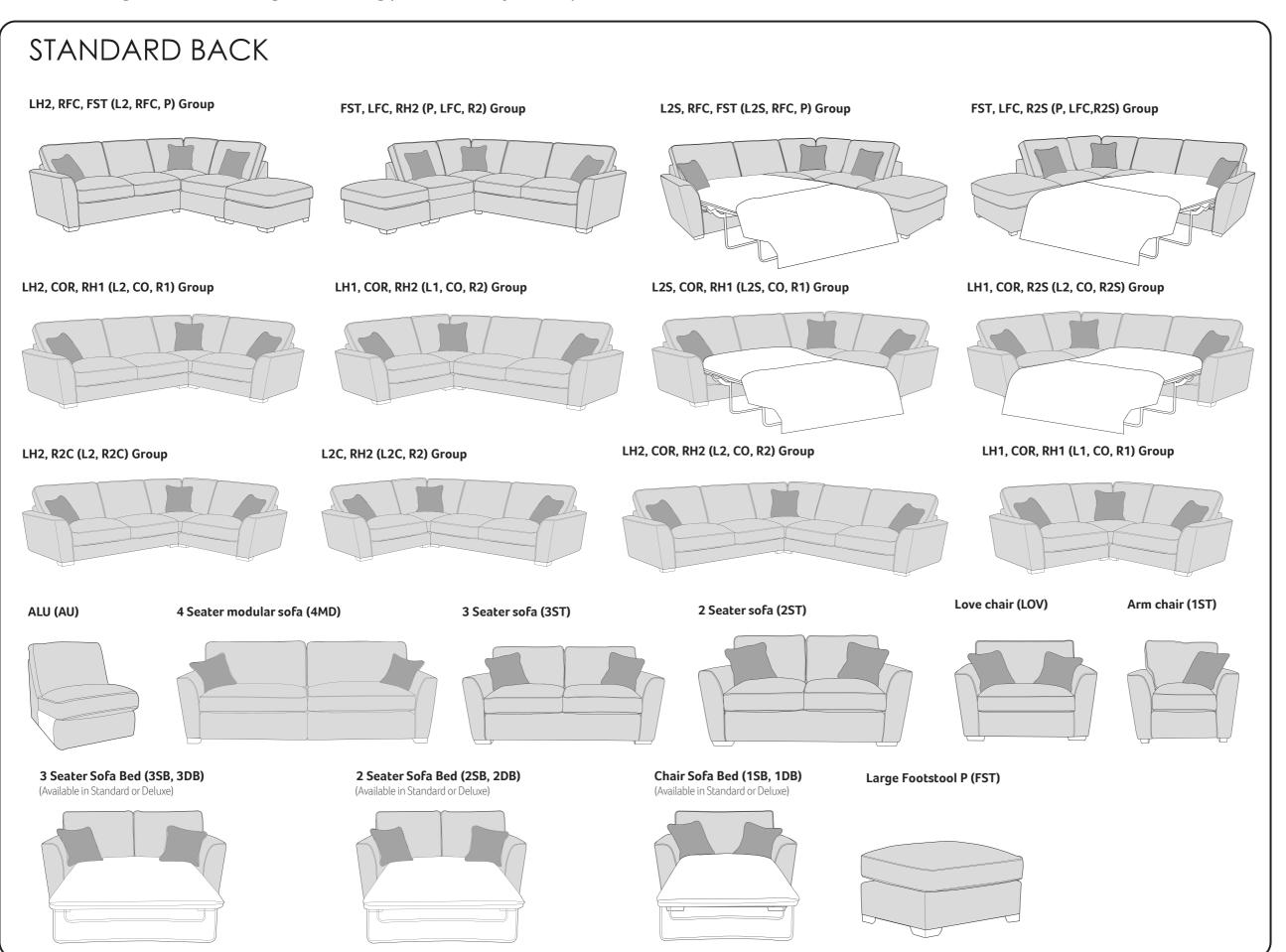
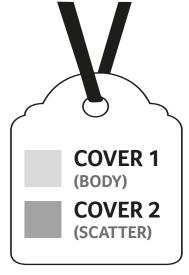


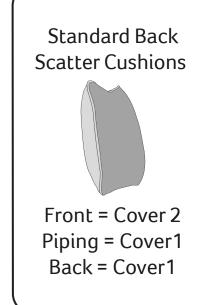
Atlantis Collection



ATLANTIS COVER GUIDE - STANDARD BACK Please use this guide when ordering the following pieces to clarify cover options.

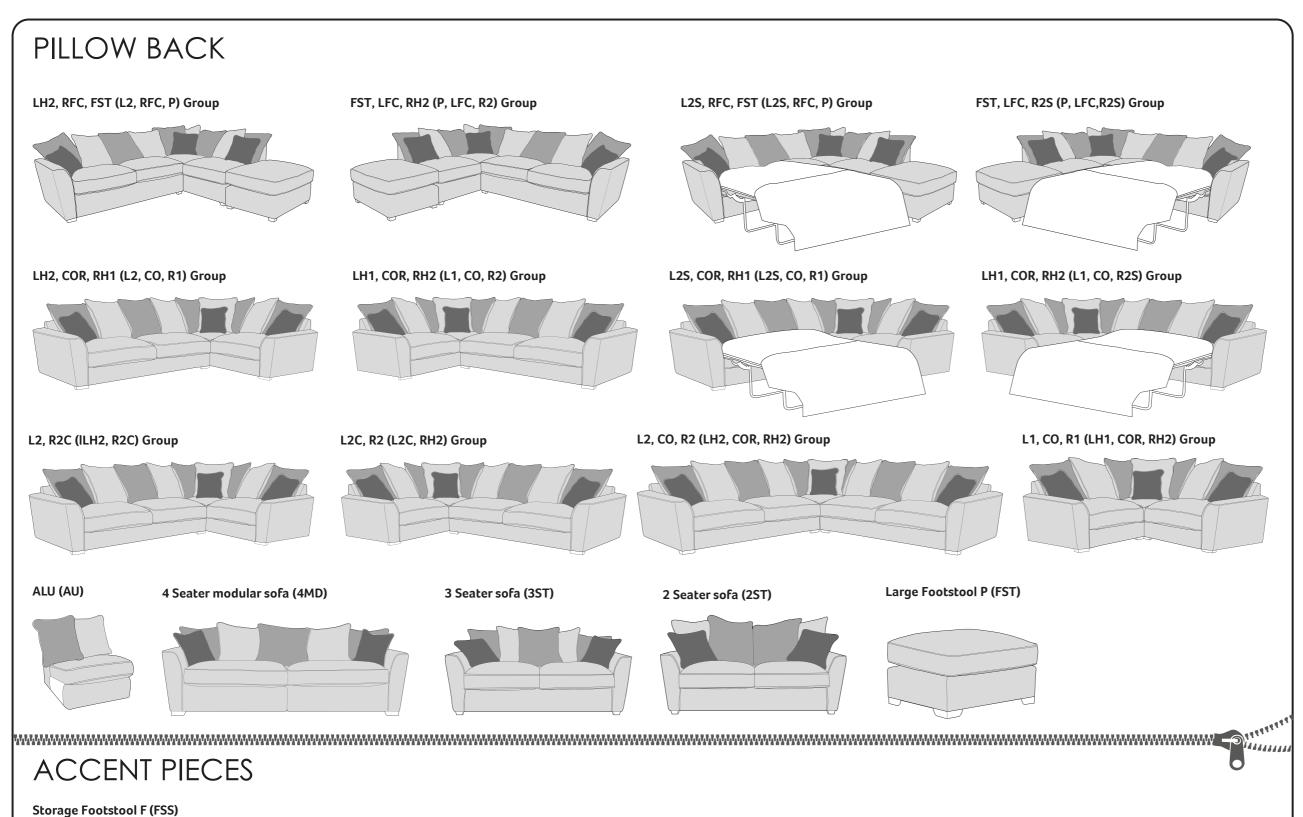




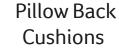


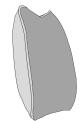


ATLANTIS COVER GUIDE - PILLOW BACK Please use this guide when ordering the following pieces to clarify cover options.



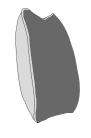






Front = Cover 2 Piping = Cover1 Back = Cover1

Pillow Back Scatter Cushions



Front = Cover 3 Piping = Cover1 Back = Cover1





ATLANTIS DIMENSIONS (CM)

AVAILABLE PIECES	HEIGHT 1	OUTBACK HEIGHT	WIDTH 2	DEPTH 3	ARM HEIGHT	SEAT HEIGHT 4	SEAT DEPTH (STD) 5	SEAT DEPTH (PILLOW) 5	SEAT WIDTH 6	ACCESS DIAGONAL 7	WEIGHT (KG)	PILLOW BACK NUMBER	SCATTER CUSHIONS
LH2, RFC, FST or FST, LFC, RH2 CORNER GROUP	97	73	278	250	68	56	N/A	N/A	N/A	N/A	120	9 (x5 cover 2/x4 cover 1)	3
LH2, COR, RH1 or LH1, COR, RH2 CORNER GROUP	97	73	278	194	68	56	N/A	N/A	N/A	N/A	111	9 (x5 cover 2/x4 cover 1)	3
L2S, RFC, FST or FST, LFC, R2S CORNER GROUP	97	73	250	250	68	56	N/A	N/A	N/A	N/A	128	9 (x5 cover 2/x4 cover 1)	3
L2S, COR, RH1 GROUP or LH1, COR, R2S GROUP	97	73	250	194	68	56	N/A	N/A	N/A	N/A	119	9 (x5 cover 2/x4 cover 1)	3
LH2, R2C or RH2, L2C CORNER GROUP	97	73	278	195	68	56	N/A	N/A	N/A	N/A	96	9 (x5 cover 2/x4 cover 1)	3
LH2, COR, RH2 CORNER GROUP	97	73	278	278	68	56	N/A	N/A	N/A	N/A	128	11 (x6 cover 2/x5 cover 1)	3
LH1, COR, RH1 CORNER GROUP	97	73	194	194	68	56	N/A	N/A	N/A	N/A	94	7 (x4 cover 2/x3 cover 1)	3
LH2/RH2 UNIT	97	73	185	98	68	56	55	58	164	209	49	4 (x2 cover 2/x2 cover 1)	1
LFC/RFC UNIT	97	73	178	98	68	56	55	58	135	198	53	5 (x3 cover 2/x2 cover 1)	2
L2C/R2C UNIT	97	73	195	98	68	56	55	58	140	214	47	5 (x3 cover 2/x2 cover 1)	2
LH1/RH1 - 1 SEAT ARM UNIT	97	73	104	98	68	56	55	58	80	140	32	2 (x1 cover 2/x1 cover 1)	1
ALU - ARMLESS UNIT	97	73	80	98	68	56	55	58	80	118	21	2 (x1 cover 2/x1 cover 1)	N/A
COR - CORNER UNIT	97	73	93	93	N/A	56	55	58	50	125	30	3 (x2 cover 2/x1 cover 1)	1
FST - FOOTSTOOL UNIT	56	N/A	72	98	N/A	N/A	N/A	N/A	N/A	120	18	N/A	N/A
L2S/R2S - 120cm STANDARD SOFA BED ACTION	97	73	157	98	68	56	55	58	135	185	57	4 (x2 cover 2/x2 cover 1)	1
4 SEATER MODULAR SOFA (4MD)	97	73	256	98	68	56	55	58	213	274	73	5 (x3 cover 2/x2 cover 1)	2
4ML/4MR UNIT (4MD)	97	73	130	98	68	56	55	58	110	156	36.5	(See 4 seater modular sofa)	1 per piece
3 SEATER SOFA (3ST)	97	73	205	98	68	56	55	58	162	223	56	5 (x3 cover 2/x2 cover 1)	2
2 SEATER SOFA (2ST)	97	73	178	98	68	56	55	58	136	198	49	4 (x2 cover 2/x2 cover 1)	2
LOVE CHAIR (LOV)	97	73	135	98	68	56	55	58	90	161	44	N/A	2
ARM CHAIR (1ST)	97	73	105	98	68	56	55	58	60	142	34.5	N/A	1
SOFA BEDS - STD BACK ONLY													
3SB (140CM SOFA BED) STANDARD	97	73	194	98	68	56	55	58	148	215	71	N/A	2
2SB (120CM SOFA BED) STANDARD	97	73	174	98	68	56	55	58	130	197	67	N/A	2
1SB (80CM SOFA BED) STANDARD	97	73	136	98	68	56	55	58	91	167	56	N/A	2
3DB (140CM SOFA BED) DELUXE	97	73	194	98	68	56	55	58	148	215	92.5	N/A	2
2DB (120CM SOFA BED) DELUXE	97	73	174	98	68	56	55	58	130	197	85	N/A	2
1DB (80CM SOFA BED) DELUXE	97	73	136	98	68	56	55	58	91	167	67	N/A	2
OPEN DEPTH OF SOFA BEDS 226CM	7.			,,,	- 55	- 55	55	- 55			<i>.</i>		-
ACCENT PIECES													
STORAGE FOOTSTOOL (FSS)	45	N/A	63	50	N/A	N/A	N/A	N/A	N/A	75	12.5	N/A	N/A

- * Hardwood & composite board frame.
- * Dowelled, screwed, glued & stapled joinery.
- * Chrome & Wood foot options.

- * Fibre filled backs for added comfort.
- * Reversible pillow back cushions for durability and comfort.
- * Fibre filled scatters included.

- * Award winning foamflex seat interior with 5 year guarantee.
- * Serpentine seat springs & silent wire.
- * Superloop back springs.

SOFABEDS: 2 SLEEP OPTIONS

STANDARD ACTION & FOAM MATTRESS

A three fold metal action with a sprung 'polyprop' base. Complemented by a high performance foam mattress. For occasional use only.

Mattress Thickness: 6cm Mattress Length: 185cm

3 fold action is 140Kg total max occupancy weight



80cm chair bed:

15 (1SB)

Mattress Width:133cm

Mattress Width:113cm Mattress Width:73cm

DELUXE ACTION & SPRUNG MATTRESS

A two fold metal action with beech slats. Complemented by a deluxe sprung mattress. For everyday use.

Mattress thickness: 11.5cm Mattress Length: 183cm

Mattress Width:132cm

2 fold action is 160Kg total max occupancy weight



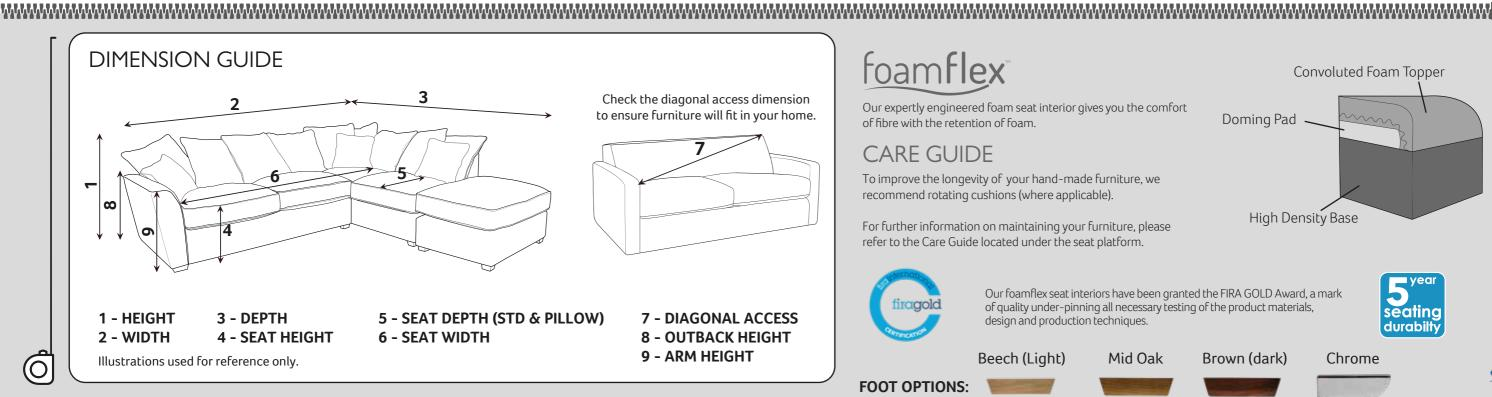
80cm chair bed:

Mattress Width:114cm Mattress Width:76cm

1D

(1DB)

Sofa beds available as standard back only



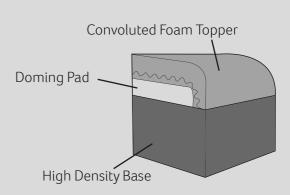
foamflex

Our expertly engineered foam seat interior gives you the comfort of fibre with the retention of foam.

CARE GUIDE

To improve the longevity of your hand-made furniture, we recommend rotating cushions (where applicable).

For further information on maintaining your furniture, please refer to the Care Guide located under the seat platform.





FOOT OPTIONS:

Our foamflex seat interiors have been granted the FIRA GOLD Award, a mark of quality under-pinning all necessary testing of the product materials, design and production techniques.



Beech (Light)

Mid Oak

Brown (dark)



